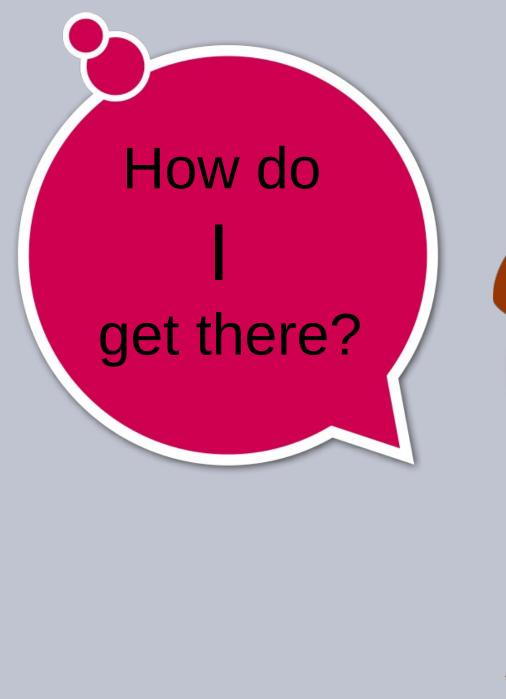


School Presentation

for entry autumn 2015

An admissions scheme for school leavers facing social and economic challenges in accessing college.







How do

|
apply?



Higher Education Access
Route is an admissions route
for school leavers who for
social, financial or cultural
reasons are under-represented
at third level education.

What is HEAR?

It was set up to ensure that all Leaving Certificate students have a fair and equal opportunity to progress to third level education.

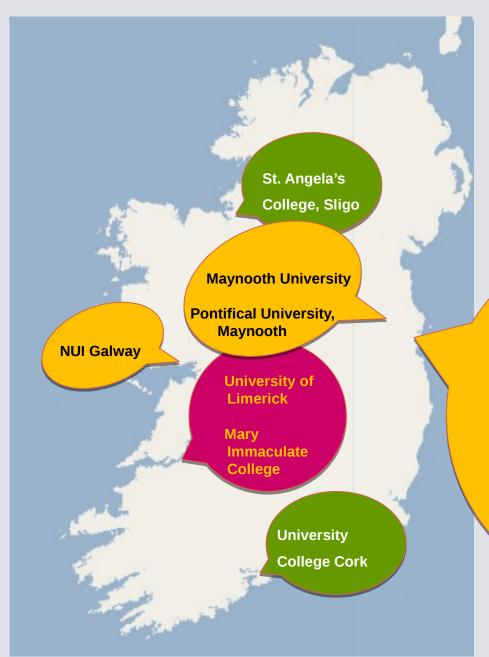












Where can I go to college?

- **Dublin Institute of Technology**
- Dublin City University

 (incorporating

 Mater Dei Institute of Education & St. Patrick's College, Drumcondra)
- RCSI
- Trinity College, Dublin
- University College, Dublin
- Church of Ireland, College of Education
- Marino Institute of Education
- National College of Ireland









Applying for a grant.

HEAR is **NOT** the SUSI grant

If you apply to HEAR, you should also apply to **SUSI** if you think you may be eligible

Why apply to HEAR?

 Reduced points CAO offers in the participating colleges provided you meet the minimum entry requirements.

• **Post-entry supports** such as financial, academic, social and personal.

Should I apply?

- Was your household income on or below €45,790 in 2013?
- 2. Do you or your family have a Medical Card/GP Visit Card?
- 3. Did your parents/guardians receive a means-tested social welfare payment for at least 26 weeks in 2013?
- 4. Is your parents' or guardians' employment status under-represented in Higher Education?
- 5. Have you attended a DEIS second level school for five years?
- 6. Do you live in an area of concentrated disadvantage?




You must meet the **HEAR income limit**plus

the **right** combination of **2 other indicators** to be eligible

How do I apply?

- Apply to CAO at www.cao.ie by 1
 February 2015
- 2. Fill in your HEAR Application Guide & Workbook with parents or guardians
- 3. Complete all elements of the online HEAR application form by **1 March 2015**
- 4. Submit <u>clear copies</u> of supporting documents requested on your checklist to CAO by **1 April 2015**



How do I know what documents I need?

- 1. When you fill in your online HEAR application and you will receive a **checklist** at the end. This is based on the information you provided.
- 2. The **checklist** tells you what **documents** you need to fully complete your HEAR application.
- 3. Send in **all** documents on checklist to make a complete application before **1** April **2015**.

Sample supporting documents

P21 or Self Assessment Letter – Chapter 4 for **2013**

Social Welfare Form for **2013** Signed and Stamped by Social Welfare official

RP50 Notification of Redundancy or Retirement Lump Sum Letter for **2013**

Letter from TUSLA for Children in Care

Helpful Tips

- Study and fill in the guide carefully with your parents / guardians.
- Complete the online application accurately.
- Accurate description of Parental Occupation.

- Request the required supporting documentation early.
- Send good quality copies of all pages of the correct documents.
- Submit all supporting documents requested.
- Keep proof of postage.
- Deadlines!



Disability Access Route To Education

The Disability Access
Route to Education
(DARE) is a supplementary
admissions scheme which
offers college places on
reduced points to school
leavers with disabilities.

What is DARE?

clear evidence shows that disability can have a negative impact on educational attainment at school and progression to higher education.

Who Should Apply?

- Applicants whose disability had a significant impact on educational performance in school
- Applicants who may not be able to meet the points for their preferred course due to the impact of disability.
- Applicants under 23 years as at 1st January 2015

Disabilities eligible for consideration

- Autistic Spectrum Disorders (including Asperger's Syndrome)
- ADD / ADHD
- Blind / Vision Impaired
- Deaf / Hard of Hearing
- DCD Dyspraxia/Dysgraphia
- Mental Health Conditions
- Neurological Conditions
 (Brain Injury, Epilepsy, Speech & Language Disabilities)
- Significant Ongoing Illness
- Physical Disability
- Specific Learning Difficulty (Dyslexia & Dyscalculia)

How do I apply?

- 1. Apply to CAO at www.cao.ie by 1 February 2015.
- 2. Review your DARE Application Guide & Workbook with parents or guardians.
- 3. Complete Section A of the Supplementary Info Form and apply to DARE by **1 March 2015**.
- 4. Submit academic reference and evidence of disability to CAO by 1 **April 2015.**



DARE / HEAR Timeline

DARE & HEAR closing date	1 March 2015
Supporting documents closing date	1 April 2015
Notification of eligibility	Late June 2015
Application recheck	July 2015
HEAR/DARE offers	August 2015
College Orientation	Late Aug /Early Sept 2015

Remember...





Submit it!

Check it!

Send it!

Remember...

You can apply to both DARE & HEAR



DARE and **HEAR**

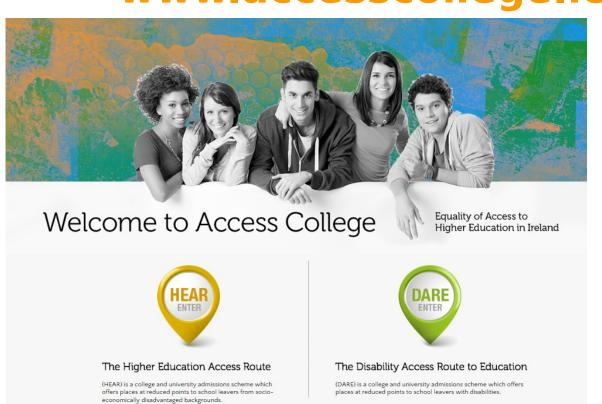
APPLICATION ADVICE CLINICS

Talk to **DARE** and **HEAR** advisors about your application

Drop in anytime between 10am and 2pm to learn more about DARE and HEAR

Further Information

www.accesscollege.ie



Further Information



cao.ie



susi.ie



qualifax.ie

Follow us on....



Facebook.com/ accesscollege.ie



@accesscollegeie